#### Basi di dati distribuite

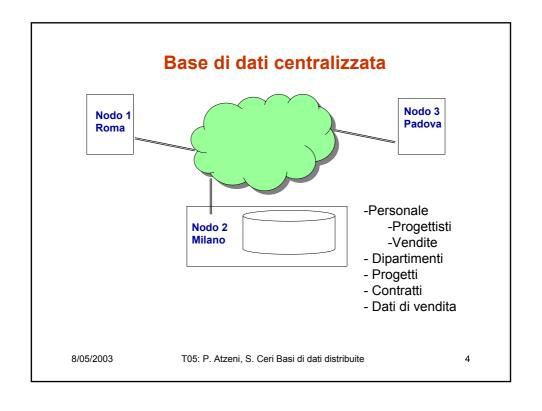
Paolo Atzeni, Stefano Ceri 16/05/2003

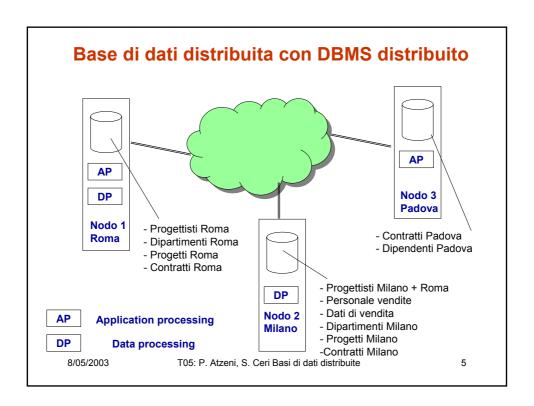
## Due esempi introduttivi

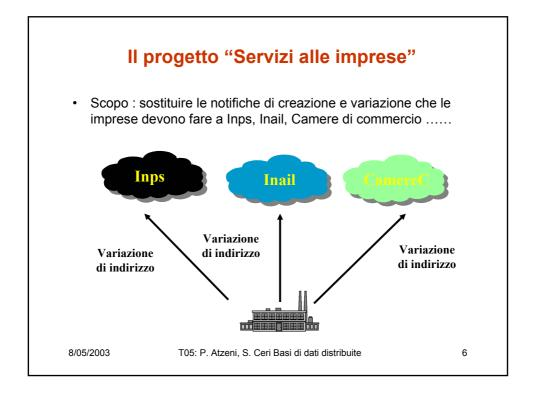
- · Sistema informativo aziendale:
  - passaggio da base dati centralizzata a distribuita
- Sistema cooperativo:
  - II progetto "Servizi alle imprese"

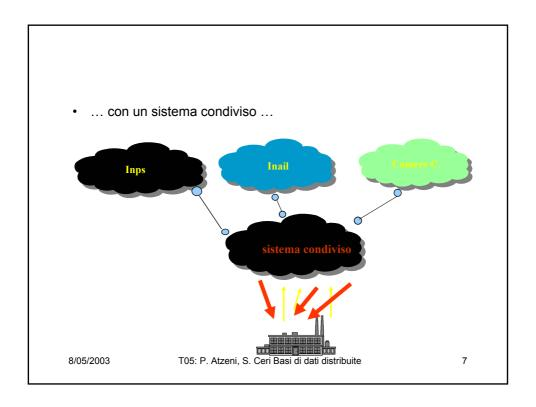
(esempi tratti da materiale del prof Batini)

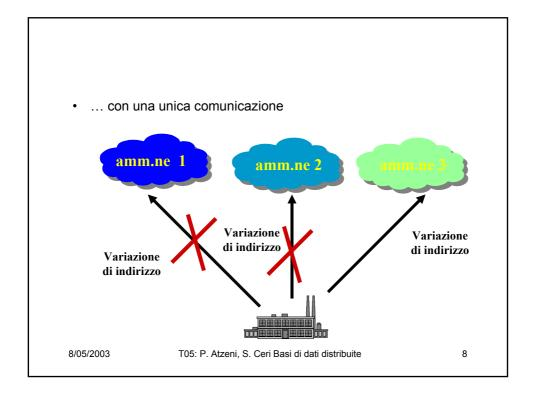












• ... con una unica comunicazione

amm.ne 1

amm.ne 2

Amm.ne 3

Variazione di indirizzo

8/05/2003

T05: P. Atzeni, S. Ceri Basi di dati distribuite

### Un sistema cooperativo

- È necessario un nuovo sistema che:
  - interagisce con i sistemi preesistenti
  - gestisce propri dati
- Note:
  - è necessaria una riorganizzazione delle attività (il problema non è solo tecnologico)
  - i sistemi preesistenti continuano a svolgere tutte (o quasi) le attività precedenti, insieme ad altre, nuove

#### Paradigms for data distribution

- Client-server architecture: separation of the database server from the client
- **Distributed databases**: several database servers used by the same application
- Replicated databases: data logically representing the same information and physically stored on different servers
- Data warehouses: servers specialized for the management of data dedicated to decision support.
- Parallel databases: several data storage devices and processors operate in parallel for increasing performances

8/05/2003

T05: P. Atzeni. S. Ceri Basi di dati distribuite

11

### Separation of functionalities

- OLTP (On-Line Transaction Processing) systems, aimed at optimized management and reliable transactions on database servers, specialized for supporting hundreds or even thousands of transactions per second
- OLAP (On-Line Analytical Processing) systems, aimed at data analysis, which operate on data warehouse servers, specialized for data management for decision support

#### **Properties of highly interactive systems**

- Portability denotes the possibility of transporting programs from one environment to another (and it is thus a typical property of compilation time)
  - Facilitated by language standards (e.g.: SQL-2, SQL-3)
- Interoperability denotes the ability of interacting between heterogeneous systems (and it is thus a typical property of execution time)
  - Facilitated by standard data access protocols, including Database Connectivity (ODBC) and X-Open Distributed Transaction Processing (DTP)

8/05/2003

T05: P. Atzeni, S. Ceri Basi di dati distribuite

13

#### Client-server architecture

- Client-server: a general model of interaction between software processes, where there are processes of two types:
  - clients (which require services)
  - servers (which offer services)
- Requires a precise definition of a service interface, which lists the services offered by the server
- The client process performs an active role, the server process is reactive
- Normally, a client process requests few services in sequence from one or more server processes, while a process server responds to multiple requests from many process clients.

8/05/2003

T05: P. Atzeni, S. Ceri Basi di dati distribuite

## Client server architecture and data management

- In data management, allocation of client and server processes to distinct computers is now widespread, because:
  - The functions of client and server are well identified
  - They give rise to a convenient separation of design and management activities
- SQL offers an ideal programming paradigm for the identification of the 'service interface'
  - SQL queries are formulated by the client and sent to the server
  - The query results are calculated by the server and returned to the client
  - The "reasonable" standardization, portability and interoperability of SQL give good flexibility and reuse

8/05/2003

T05: P. Atzeni, S. Ceri Basi di dati distribuite

15

# Allocation of servers and clients to different computers

- The computer dedicated to the client must be suitable for interaction with the user and support productivity tools (electronic mail, word processing, spreadsheet, Internet access, and workflow management)
- The server computer must have a large main memory (to support buffer management) and a high capacity disk (for storing the entire database)

8/05/2003

T05: P. Atzeni, S. Ceri Basi di dati distribuite

#### Multi-threaded architecture

- Often, the server that manages such requests is multi-threaded:
  - Behaves like a single process that works dynamically on behalf of different transactions
  - Each unit of execution of the server process for a given transaction is called a *thread*
- Servers are permanently active processes that control an input queue for client requests and an output queue for the query results
- Often, a *dispatcher* process distributes requests to the servers and returns the responses to the clients
- When the dispatchers can dynamically define the number of active server processes as a function of the number of requests received: we say that a server class is available

8/05/2003

T05: P. Atzeni, S. Ceri Basi di dati distribuite

17

#### Client: "thin" or "thick"?

- Thick client: includes application logic and leaves to the server only the data management responsibility; the language of communication is SQL
- Thin client: does as little as possible (essentially presentation); used with dumb terminals, but also reasonable with PCs; the application logic is on the server, and communication is essentially procedure call
- Intermediate solutions:
  - some logic on the server and some on the client (potentially clumsy; reasonable only if there is a natural separation of functions)
  - three-tier solutions ...

#### Two-tier vs three-tier architecture

- Two-tier architecture: client and server
- Three-tier architecture: a second server is present, known as the application server, responsible for the management of the application logic common to many clients
  - The client is **thin**; it is responsible only for the interface with the final user.
  - Web applications almost always fall in this category
  - Cooperative applications often even extend it

8/05/2003

T05: P. Atzeni, S. Ceri Basi di dati distribuite

19

#### **Distributed databases**

 A distributed database is a system in which at least one client interacts with multiple servers for the execution of an application

8/05/2003

T05: P. Atzeni, S. Ceri Basi di dati distribuite

#### Advantages of distributed databases

- Distributed databases respond to application needs:
  - Enterprises are structurally distributed, distributed data management allows the distribution of data processing and control to the environment where it is generated and largely used
- Distributed databases offer greater flexibility, modularity and resistance to failures
  - Distributed systems can be configured by the progressive addition and modification of components, with great flexibility and modularity
  - Although they are more vulnerable to failures due to their structural complexity, they support 'graceful degradation' (respond to failures with a reduction in performance but without a total failure)

8/05/2003

T05: P. Atzeni, S. Ceri Basi di dati distribuite

21

### **Classification of applications**

- Based on the type of DBMS involved:
  - Homogeneous DDB: When all the servers have the same DBMS
  - Heterogeneous DDB: When the servers support different DBMSs
- · Based on the network:
  - Can use a local area network (LAN)
  - Can use a wide area network (WAN)

#### **Classification of applications**

LAN

Inter-divisional

Type of DBMS

Network type

Homogeneous

Data management and Travel management and financial applications financial applications

Heterogeneous

Integrated banking and information systems inter-banking systems

WAN

8/05/2003

T05: P. Atzeni, S. Ceri Basi di dati distribuite

23

### Local independence and co-operation

- In a distributed database each server has its own capacity to manage applications independently
  - A distributed database should not maximize the interaction. and the necessity of transmitting data via networks
  - On the contrary, the planning of data distribution and allocation should be done in such a way that applications should operate independently on a single server

#### **Data fragmentation**

- A technique for data organization that allows efficient data distribution and processing
- Given a relation R. Its fragmentation a set of fragments R.
  - In horizontal fragmentation, fragments R<sub>i</sub> are groups of tuples having the same schema as R (selection operator).
     Horizontal fragments are usually disjoint
  - In vertical fragmentation, each fragment R<sub>i</sub> has a subset of the schema of R (projection). Vertical fragments include the primary key of R

8/05/2003

T05: P. Atzeni, S. Ceri Basi di dati distribuite

25

### Fragmentation: properties

- · The fragmentation is correct if it is:
  - Complete: each data item of R must be present in one of its fragments R<sub>i</sub>
  - Restorable: it should be possible to obtain back the content of R from its fragments
- It could be useful that fragmentation is disjoint (or non-redundant), but this need not be the case, for the sake of efficiency (but with additional costs for maintenance)

#### **Example**

- · Consider the relation:
  - EMPLOYEE (Empnum, Name, DeptName, Salary, Taxes)
- Horizontal fragmentation
  - EMPLOYEE1 =  $SEL_{Empnum <=3}$  EMPLOYEE
  - EMPLOYEE2 = SEL<sub>Empnum>3</sub> EMPLOYEE
- · Reconstruction requires a union:
  - EMPLOYEE = EMPLOYEE1 U EMPLOYEE2
- · Vertical fragmentation:
  - EMPLOYEE1 = PROJ<sub>EmpNum,Name</sub>EMPLOYEE
  - EMPLOYEE2 = PROJ<sub>EmpNum,DeptName,Salary,Tax</sub>EMPLOYEE
- Reconstruction requires an equi-join on key values (natural join).
  - EMPLOYEE = EMPLOYEE1 JOIN EMPLOYEE2

8/05/2003

T05: P. Atzeni, S. Ceri Basi di dati distribuite

27

#### Initial table

#### **EMPLOYEE**

Ξ	EmpNum	Name	DeptName	Salary	Tax
	1	Robert	Production	3.7	1.2
	2	Greg	Administration	3.5	1.1
	3	Anne	Production	5.3	2.1
	4	Charles	Marketing	3.5	1.1
	5	Alfred	Administration	3.7	1.2
	6	Paolo	Planning	8.3	3.5
	7	George	Marketing	4.2	1.4

### **Example of horizontal fragmentation**

#### EMPLOYEE1

<b>EmpNum</b>	Name	DeptName	Salary	Tax
1	Robert	Production	3.7	1.2
2	Greg	Administration	3.5	1.1
3	Anne	Production	5.3	2.1

#### EMPLOYEE2

:	EmpNum	Name	DeptName	Salary	Tax
	4	Charles	Marketing	3.5	1.1
	5	Alfred	Administration	3.7	1.2
	6	Paolo	Planning	8.3	3.5
	7	George	Marketing	4.2	1.4

8/05/2003

T05: P. Atzeni, S. Ceri Basi di dati distribuite

29

### **Example of vertical fragmentation**

=		
EMPLOYEE1	EmpNum	Name
	1	Robert
	2	Greg
	3	Anne
	4	Charles
	5	Alfred
	6	Paolo
	7	George

#### EMPLOYEE2

<b>EmpNum</b>	DeptName	Salary	Tax
1	Production	3.7	1.2
2	Administration	3.5	1.1
3	Production	5.3	2.1
4	Marketing	3.5	1.1
5	Administration	3.7	1.2
6	Planning	8.3	3.5
7	Marketing	4.2	1.4

#### Fragmentation and allocation schemas

- Each fragment R<sub>i</sub> corresponds to a different physical file and is allocated to a different server
- Thus, the relation is present in a virtual mode (like a view), while the fragments are actually stored
- The **allocation schema** describes the mapping of relations or fragments to the servers that store them. This mapping can be:
  - non-redundant, when each fragment or relation is allocated to a single server
  - redundant, when at least one fragment or relation is allocated to more than one server

8/05/2003

T05: P. Atzeni, S. Ceri Basi di dati distribuite

31

#### **Transparency levels**

- There are three significant levels of transparency: fragmentation, allocation and language transparency
- In absence of transparency, each DBMS accepts its own SQL 'dialect': the system is heterogeneous and the DBMSs do not support a common interoperability standard
- Given:

relation: SUPPLIER(SNum,Name,City)

- fragments: SUPPLIER1 = SEL<sub>City='London'</sub> SUPPLIER

 $\mathsf{SUPPLIER2} = \mathsf{SEL}_{\mathsf{Citv='Manchester'}} \mathsf{SUPPLIER}$ 

- · and the allocation schema:
  - SUPPLIER1@company.London.uk
  - SUPPLIER2@company.Manchester1.uk
  - SUPPLIER2@company.Manchester2.uk

8/05/2003

T05: P. Atzeni, S. Ceri Basi di dati distribuite

#### Language transparency

- On this level the programmer must indicate in the query both the structure of the fragments and their allocation
- Queries expressed at a higher level of transparency are transformed to this level by the distributed query optimizer, aware of data fragmentation and allocation
- · Query:

```
procedure Query3(:snum,:name);
select Name into :name
  from Supplier1@company.London.uk
  where SNum = :snum;
if :empty then
  select Name into :name
   from Supplier2@company.Manchester1.uk
  where SNum = :snum;
end procedure;
```

8/05/2003

T05: P. Atzeni, S. Ceri Basi di dati distribuite

33

### **Allocation transparency**

- On this level, the programmer should know the structure of the fragments, but does not have to indicate their allocation
- With replication, the programmer does not have to indicate which copy is chosen for access (replication transparency)
- Query:

```
procedure Query2(:snum,:name);
select Name into :name
  from Supplier1
  where SNum = :snum;
if :empty then
  select Name into :name
    from Supplier2
    where SNum = :snum;
end procedure;
```

8/05/2003

T05: P. Atzeni, S. Ceri Basi di dati distribuite

#### Fragmentation transparency

- On this level, the programmer should not worry about whether or not the database is distributed or fragmented
- Query:

```
procedure Query1(:snum,:name);
select Name into :name
  from Supplier
  where SNum = :snum;
end procedure
```

8/05/2003

T05: P. Atzeni, S. Ceri Basi di dati distribuite

35

#### **Optimizations**

- This application can be made more efficient in two ways:
  - By using parallelism: instead of submitting the two requests in sequence, they can be processed in parallel, thus saving on the global response time
  - By using the knowledge on the logical properties of fragments (but then the programs are not flexible)

8/05/2003

T05: P. Atzeni, S. Ceri Basi di dati distribuite

#### **Classification of transactions**

- Remote requests: read-only transactions made up of an arbitrary number of SQL queries, addressed to a single remote DBMS
  - The remote DBMS can only be gueried
- Remote transactions made up of any number of SQL commands (select, insert, delete, update) directed to a single remote DBMS
  - Each transaction writes on one DBMS
- Distributed transactions made up of any number of SQL commands (select, insert, delete, update) directed to an arbitrary number of remote DBMSs, but each SQL command refers to a single DBMS
  - Transactions may update more than one DBMS
    - Requires distributed transaction management
- Distributed requests are arbitrary transactions, in which each SQL command can refer to any DBMS
  - Requires a distributed optimizer

8/05/2003

T05: P. Atzeni, S. Ceri Basi di dati distribuite

37

#### **Typical transaction: fund transfer**

- Assume: ACCOUNT (AccNum,Name,Total) with accounts lower than 10000 allocated on fragment ACCOUNT1 and accounts above 10000 allocated on fragment ACCOUNT2
- · Code:

```
begin transaction
update Account1
  set Total = Total - 100000
  where AccNum = 3154;
update Account2
  set Total = Total + 100000
  where AccNum = 14878;
commit work;
end transaction
```

 Comment: It is an unacceptable violation of atomicity that one of the modifications is executed while the other is not

8/05/2003

T05: P. Atzeni, S. Ceri Basi di dati distribuite

#### **Technology of distributed databases**

- Data distribution does not influence consistency and durability
  - Consistency of transactions does not depend on data distribution, because integrity constraints describe only local properties (a limit of the actual DBMS technology)
  - Durability is not a problem that depends on the data distribution, because each system guarantees local durability by using local recovery mechanisms (logs, checkpoints, and dumps)
- Other features and subsystems require major enhancements:
  - Concurrency control (for isolation)
  - Reliability control (for atomicity)
  - Query optimization (for efficiency)

8/05/2003

T05: P. Atzeni, S. Ceri Basi di dati distribuite

39

### **Distributed query optimization**

- Required when a DBMS receives a distributed request; the DBMS that is queried is responsible for the 'global optimization'
  - It decides on the breakdown of the query into many subqueries, each addressed to a specific DBMS
  - It builds a strategy (plan) of distributed execution: consisting
    of the coordinated execution of various programs on various
    DBMSs and in the exchange of data among them
- The cost factors of a distributed query include the quantity of data transmitted on the network

$$C_{total} = C_{I/O} \times n_{I/O} + C_{cpu} \times n_{cpu} + C_{tr} \times n_{tr}$$
  
 $n_{tr}$ : the quantity of data transmitted on the network  $C_{tr}$ : unit cost of transmission

#### **Concurrency control**

• In a distributed system, a transaction  $t_i$  can carry out various sub-transactions  $t_{ij}$ , where the second subscript denotes the node of the system on which the sub-transaction works.

$$t_1 : r_{1A}(x) \ w_{1A}(x) \ r_{1B}(y) \ w_{1B}(y)$$
  
 $t_2 : r_{2B}(y) \ w_{2B}(y) \ r_{2A}(x) \ w_{2A}(x)$ 

- Local serializability within the schedulers is not a sufficient guarantee of serializability.
- Consider the two schedules at nodes A and B:

$$S_A$$
:  $r_{1A}(x) w_{1A}(x) r_{2A}(x) w_{2A}(x)$   
 $S_B$ :  $r_{2B}(y) w_{2B}(y) r_{1B}(y) w_{1B}(y)$ 

- · These are locally serializable, not globally:
  - on node A, t<sub>1</sub> precedes t<sub>2</sub> and is in conflict with t<sub>2</sub>
  - on node B, t<sub>2</sub> precedes t<sub>1</sub> and is in conflict with t<sub>1</sub>

8/05/2003

T05: P. Atzeni, S. Ceri Basi di dati distribuite

41

#### Global serializability

- Global serializability of distributed transactions over the nodes of a
  distributed database requires the existence of a unique serial
  schedule S equivalent to all the local schedules S<sub>i</sub> produced at each
  node
- The following properties are valid.
  - If each scheduler of a distributed database uses the strict twophase locking method on each node (and so carries out the commit action when all the sub-transactions have acquired all the resources), then the resulting schedules are globally conflictserializable
  - If each distributed transaction acquires a single timestamp and uses it in all requests to all the schedulers that use concurrency control based on timestamp, the resulting schedules are globally serial, based on the order imposed by the timestamps

8/05/2003

T05: P. Atzeni, S. Ceri Basi di dati distribuite

#### Lamport method for assigning timestamps

- The Lamport method for assigning timestamps reflects the precedence among events in a distributed system
- A timestamp is a number characterized by two groups of digits
  - The least significant digits identify the node at which the event occurs
  - The most significant digits identify the events that happen at that node. They can be obtained from a local counter, which is incremented at each event
- Each time two nodes exchange a message, the timestamps become synchronized:
  - The receiving event must have a timestamp greater than the timestamp of the sending event
  - This may require the increasing of the local counter on the receiving node

8/05/2003

T05: P. Atzeni, S. Ceri Basi di dati distribuite

43

### Example of timestamp assignment with the Lamport method

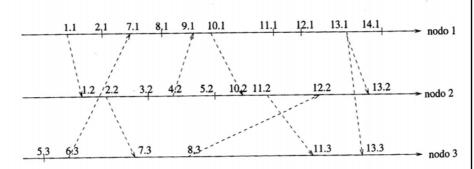


Figura 10.6 Esempio di assegnamento di timestamp col metodo di Lamport

8/05/2003

T05: P. Atzeni, S. Ceri Basi di dati distribuite

#### **Distributed deadlocks**

- Distributed deadlocks can be due to circular waiting situations between two or more nodes
- The time-out method is valid and most used by distributed DBMSs
- Deadlock resolution can be done with an asynchronous and distributed protocol (implemented in a distributed version of DB2 by IBM)

8/05/2003

T05: P. Atzeni, S. Ceri Basi di dati distribuite

45

#### Distributed deadlock resolution

- Assume that sub-transactions are activated by using a remote procedure call, that is, a synchronous call to a procedure that is remotely executed. This model allows for two distinct types of waiting
  - Two sub-transactions of the same transaction can be in waiting in distinct DBMSs as one waits for the termination of the other

If  $t_{11}$  activates  $t_{12}$ , it waits for the termination of  $t_{12}$ 

 Two different sub-transactions on the same DBMS can wait as one blocks a data item to which the other one requires access

If  $t_{11}$  locks an objects requested by  $t_{21}$ ,  $t_{21}$  waits for the termination of  $t_{11}$ 

8/05/2003

T05: P. Atzeni, S. Ceri Basi di dati distribuite

#### **Example of distributed deadlock**

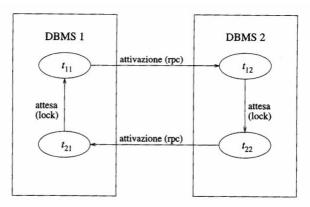


Figura 10.7 Esempio di un deadlock distribuito

8/05/2003

T05: P. Atzeni, S. Ceri Basi di dati distribuite

47

### Representation of waiting conditions

- The waiting conditions at each DBMS can be characterized using precedence conditions, where EXT represents executions at a remote DBMS:
  - On DBMS1 we have:  $EXT < t_{21} < t_{11} < EXT$
  - On DBMS2 we have:  $EXT < t_{12} < t_{22} < EXT$
- The general format of waiting condition is summarized using a wait sequence: EXT < t<sub>i</sub> < t<sub>i</sub> < EXT</li>

8/05/2003

T05: P. Atzeni, S. Ceri Basi di dati distribuite

#### **Algorithm**

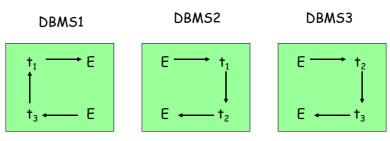
- The algorithm for distributed deadlock detection is periodically activated on the various DBMSs of the system. When it is activated, it:
  - integrates new wait sequences with the local wait conditions as described by the lock manager
  - analyzes the wait conditions on its DBMS and detects local deadlocks
  - communicates the wait sequences to other instances of the same algorithm
- To avoid the situation in which the same deadlock is discovered more than once, the algorithm sends wait sequences:
  - 'ahead', towards the DBMS which has received the remote procedure call
  - only if, for example, i > j where i and j are the identifiers of the transactions

8/05/2003

T05: P. Atzeni, S. Ceri Basi di dati distribuite

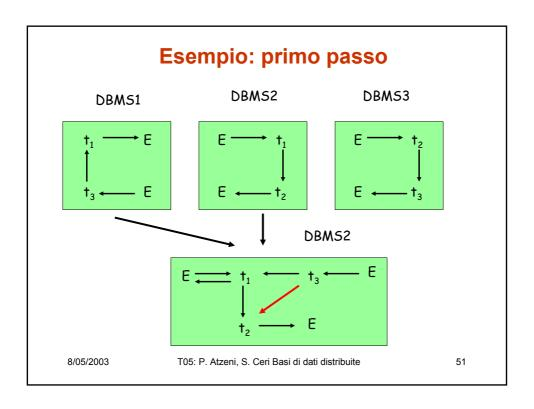
49

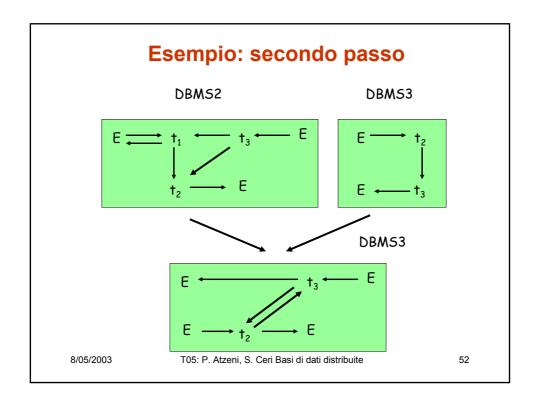
### Esempio: situazione di partenza



8/05/2003

T05: P. Atzeni, S. Ceri Basi di dati distribuite





#### **Failures in distributed systems**

- A distributed system is subject to failures, message losses, or network partitioning
- Node failures may occur on any node of the system and be soft or hard, as discussed before
- Message losses leave the execution of a protocol in an uncertain situation
  - Each protocol message (msg) is followed by an acknowledgement message (ack)
  - The loss of either one leaves the sender uncertain about whether the message has been received
- **Network partitioning.** This is a failure of the communication links of the computer network which divides it into two subnetworks that have no communication between each other
  - A transaction can be simultaneously active in more than one sub-network T05: P. Atzeni, S. Ceri Basi di dati distribuite

8/05/2003

#### Two-phase commit protocol

- Commit protocols allow a transaction to reach the correct commit or abort decision at all the nodes that participate in a transaction
- The two-phase commit protocol is similar in essence to a marriage, in that the decision of two parties is received and registered by a third party, who ratifies the marriage
  - The servers who represent the participants to the marriage are called resource managers (RM)
  - The celebrant (or coordinator) is allocated to a process, called the transaction manager (TM)
- It takes place by means of a rapid exchange of messages between TM and RM and writing of records into their logs. The TM can use:
  - broadcast mechanisms (transmission of the same message to many nodes, collecting responses arriving from various nodes)
  - serial communication with each of the RMs in turn

#### **New log records**

- · Records of TM
  - The prepare record contains the identity of all the RM processes (that is, their identifiers of nodes and processes)
  - The global commit or global abort record describes the global decision. When the TM writes in its log the global commit or global abort record, it reaches the final decision
  - The complete record is written at the end of the two-phase commit protocol

8/05/2003

T05: P. Atzeni. S. Ceri Basi di dati distribuite

55

#### **New log records**

- Records of RM
  - The ready record indicates the irrevocable availability to participate in the two-phase commit protocol, thereby contributing to a decision to commit. Can be written only when the RM is "recoverable", i.e., possesses locks on all resources that need to be written. The identifier (process identifier and node identifier) of the TM is also written on this record
  - In addition, begin, insert, delete, and update records are written as in centralized servers
- At any time (before the ready) an RM can autonomously abort a sub-transaction, by undoing the effects, without participating to the two-phase commit protocol

8/05/2003

T05: P. Atzeni, S. Ceri Basi di dati distribuite

#### First phase of the basic protocol

- The TM writes the prepare record in its log and sends a prepare message to all the RMs. Sets a timeout indicating the maximum time allocated to the completion of the first phase
- The recoverable RMs write on their own logs the ready record and transmit to the TM a ready message, which indicates the positive choice of commit participation
- The non-recoverable RMs send a not-ready message and end the protocol
- The TM collects the reply messages from the RMs
  - If it receives a positive message from all the RMs, it writes a global commit record on its log
  - If one or more negative messages are received or the timeout expires without the TM receiving all the messages, it writes a global abort record on its log

8/05/2003

T05: P. Atzeni, S. Ceri Basi di dati distribuite

57

#### Second phase of the basic protocol

- The TM transmits its global decision to the RMs. It then sets a second time-out
- The RMs that are ready receive the decision message, write the commit or abort record on their own logs, and send an acknowledgement to the TM. Then they implement the commit or abort by writing the pages to the database as discussed before
- The TM collects all the ack messages from the RMs involved in the second phase. If the time-out expires it sets another time-out and repeats the transmission to all the RMs from which it has not received an ack
- When all the acks have arrived, the TM writes the complete record on its log

### The two-phase commit protocol

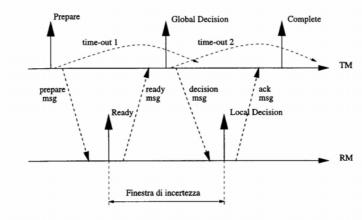


Figura 10.9 Protocollo di commit a due fasi

8/05/2003

T05: P. Atzeni, S. Ceri Basi di dati distribuite

59

### 2PC dal punto di vista di una transazione

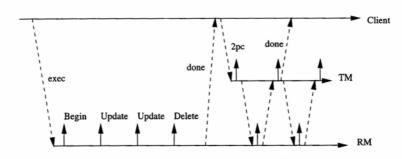


Figura 10.10 Protocollo di commit a due fasi nel contesto di una transazione

8/05/2003

T05: P. Atzeni, S. Ceri Basi di dati distribuite

#### Blocking, uncertainty, recovery protocols

- An RM in a ready state loses its autonomy and awaits the decision of the TM. A failure of the TM leaves the RM in an uncertain state. The resources acquired by using locks are blocked
- The interval between the writing on the RM's log of the ready record and the writing of the commit or abort record is called the window of uncertainty. The protocol is designed to keep this interval to a minimum
- Recovery protocols are performed by the TM or RM after failures; they recover a final state which depends on the global decision of the TM

8/05/2003

T05: P. Atzeni, S. Ceri Basi di dati distribuite

61

#### **Recovery of participants**

- Performed by the warm restart protocol. Depends (for each transaction) on the last record written in the log:
  - when it is an action or abort record, the actions are undone; when it is a commit, the actions are redone; in both cases, the failure has occurred before starting the commit protocol
  - when the last record written in the log is a ready, the failure has occurred during the two-phase commit. The participant is in doubt about the result of the transaction
- During the warm restart protocol, the identifier of the transactions in doubt are collected in the ready set. For each of them the final transaction outcome must be requested to the TM
- This can happen as a result of a direct (remote recovery) request from the RM or as a repetition of the second phase of the protocol

T05: P. Atzeni. S. Ceri Basi di dati distribuite

#### **Recovery of the coordinator**

- (Again, for each transaction) When the last record in the log is a prepare, the failure of the TM might have placed some RMs in a blocked situation. Two recovery options:
  - Write global abort on the log, and then carry out the second phase of the protocol
  - Repeat the first phase, trying to arrive to a global commit
- When the last record in the log is a global decision, some RMs may have been correctly informed of the decision and others may have been left in a blocked state. The TM must repeat the second phase

8/05/2003

T05: P. Atzeni. S. Ceri Basi di dati distribuite

63

#### Message loss and network partitioning

- The loss of a prepare or ready messages are not distinguishable by the TM. In both cases, the time-out of the first phase expires and a global abort decision is made
- The loss of a decision or ack message are also indistinguishable. In both cases, the time-out of the second phase expires and the second phase is repeated
- A network partitioning does not cause further problems, in that the transaction will be successful only if the TM and all the RMs belong to the same partition

#### Presumed abort protocol

- The presumed abort protocol is used by most DBMSs
- Based on the following rule:
  - when a TM receives a remote recovery request from an indoubt RM and it does not know the outcome of that transaction, the TM returns a global abort decision as default
- As a consequence, the force of prepare and global abort records can be avoided, because in the case of loss of these records the default behavior gives an identical recovery
- Furthermore, the complete record is not critical for the algorithm, so it needs not be forced; in some systems, it is omitted. In conclusion the records to be forced are ready, global commit and commit

8/05/2003

T05: P. Atzeni, S. Ceri Basi di dati distribuite

65

### **Read-only optimization**

- When a participant is found to have carried out only read operations (no write operations)
- It responds read-only to the prepare message and suspends the execution of the protocol
- The coordinator ignores read-only participants in the second phase of the protocol

8/05/2003

T05: P. Atzeni, S. Ceri Basi di dati distribuite

#### Four-phase commit protocol

- Created by *Tandem*, a provider of hardware-software solutions for data management based on the use of replicated resources to obtain reliability
- The TM process is replicated by a backup process, located on a different node. At each phase of the protocol, the TM first informs the backup of its decisions and then communicates with the RMs
- The backup can replace the TM in case of failure
- When a backup becomes TM, it first activates another backup, to which it communicates the information about its state, and then continues the execution of the transaction

8/05/2003

T05: P. Atzeni. S. Ceri Basi di dati distribuite

67

#### Three-phase commit protocol

- The basic idea is to introduce a third pre-commit phase in the standard protocol. If the TM fails, a participant can be elected as new TM and decide the result of the transaction by looking at its log
  - If the new TM finds ready as last record, no other participants in the protocol can have gone beyond the precommit condition, and thus can make the decision to abort
  - If the new TM finds pre-commit as last record, it knows that the other participants are at least in the ready state, and thus can make the decision to commit
- The three-phase commit protocol has serious inconveniences and has not been successfully implemented:
  - It lengthens the window of uncertainty
  - It is not resilient to network partitioning, unless with additional quorum mechanisms

8/05/2003

T05: P. Atzeni, S. Ceri Basi di dati distribuite

#### Interoperability

- Interoperability is the main problem in the development of heterogeneous applications for distributed databases
- It requires the availability of functions of adaptability and conversion, which make it possible to exchange information between systems, networks and applications, even when heterogeneous
- Interoperability is made possible by means of standard protocols such as FTP, SMTP/MIME, and so on
- With reference to databases, interoperability is guaranteed by the adoption of suitable standards

8/05/2003

T05: P. Atzeni. S. Ceri Basi di dati distribuite

69

#### **Open Database Connectivity (ODBC)**

- It is an application interface proposed by Microsoft in 1991 for the construction of heterogeneous database applications, supported by most relational products
- The language supported by ODBC is a restricted SQL, characterized by a minimal set of instructions
- Applications interact with DBMS servers by means of a driver, a library that is dynamically connected to the applications. The driver masks the differences of interaction due to the DBMS, the operating system and the network protocol
  - For example, the trio (Sybase, Windows/NT, Novell) identifies a specific driver
- ODBC does not support the two-phase commit protocol

#### **ODBC** Components

- The application issues SQL queries
- The driver manager loads the drivers at the request of the application and provides naming conversion functions. This software is supplied by Microsoft
- The drivers perform ODBC functions. They execute SQL queries, possibly translating them to adapt to the syntax and semantics of specific products
- The *data source* is the remote DBMS system, which carries out the functions transmitted by the client

8/05/2003

T05: P. Atzeni. S. Ceri Basi di dati distribuite

71

## X-Open distributed transaction processing (DTP)

- A protocol that guarantees the interoperability of transactional computations on DBMSs of different suppliers
- Assumes the presence of one client, several RMs and one TM
- The protocol consists of two interfaces:
  - Between client and TM, called *TM-interface*
  - Between TM and each RM, called XA-interface
- Relational DBMSs must provide the XA-interface
- Various products specializing in transaction management, such as Encina (a product of the Transarc company) and Tuxedo (from Unix Systems, originally AT&T) provide the TM component

# **Features of X-Open DTP**

- RM are passive; they respond to remote procedure calls issued by the TM
- The protocol uses the two-phase commit protocol with the presumed abort and read-only optimizations
- The protocol supports heuristic decisions, which in the presence of failures allow the evolution of a transaction under the control of the operator
  - When an RM is blocked because of the failure of the TM, an operator can impose a heuristic decision (generally the abort), thus allowing the release of the resources
  - When heuristic decisions cause a loss of atomicity, the protocol guarantees that the client processes are notified
  - The resolution of inconsistencies due to erroneous heuristic decisions is application-specific

8/05/2003

T05: P. Atzeni, S. Ceri Basi di dati distribuite

73

#### TM interface

- tm\_init and tm\_exit initiate and terminate the client-TM dialogue
- tm\_open and tm\_term open and close a session with the TM
- tm\_begin begins a transaction
- tm commit requests a global commit

#### **XA** Interface

- xa\_open and xa\_close open and close a session between TM and a given RM
- xa\_start and xa\_end activate and complete a new transaction
- xa\_precom requests that the RM carry out the first phase of the commit protocol; the RM process can respond positively to the call only if it is in a recoverable state
- xa\_commit and xa\_abort communicate the global decision about the transaction
- xa\_recover initiates a recovery procedure after the failure of a process (TM or RM); the RM consults its log and builds three sets of transactions:
  - Transactions in doubt
  - Transactions decided by a heuristic commit
  - Transactions decided by a heuristic abort
- xa forget allows an RM to forget transactions decided in a 8/05/2003 T05: P. Atzeni, S. Ceri Basi di dati distribuite 75

# Interazioni tra client, RM e TM per il protocollo X-Open

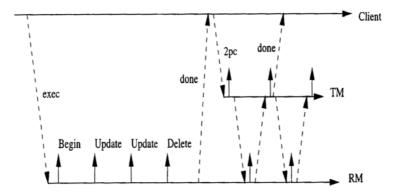


Figura 10.10 Protocollo di commit a due fasi nel contesto di una transazione

#### Co-operation among pre-existing systems

- Co-operation is the capacity of the applications of a system to make use of application services made available by other systems, possibly managed by different organizations
- Needs for co-operation arise for different reasons, which range from the simple demand for integration of components developed separately within the same organization, to the cooperation or fusion of different companies and organizations
- The integration of databases is quite difficult. Over-ambitious integration and standardization objectives are destined to fail.
   The 'ideal' model of a highly integrated database, which can be queried transparently and efficiently, is impossible to develop and manage

8/05/2003

T05: P. Atzeni. S. Ceri Basi di dati distribuite

77

#### Iniziative di cooperazione - 1

- Le iniziative di cooperazione possono essere occasione per razionalizzare i sistemi oggetto di cooperazione, modificandone di conseguenza eterogeenità, distribuzione, autonomia.
- Ciò richiede in generale una valutazione costi benefici e una rimozione di vincoli normativi.
- · Esempio:
  - da 30 anni esistono in Italia due basi delle automobili e dei proprietari di automobili, gestite da Ministero dei Trasporti e Aci, tra loro non coerenti.
  - Recentemente e' stata fatta (c'e' voluta) una legge per unificarle.

8/05/2003

T05: P. Atzeni, S. Ceri Basi di dati distribuite

### Iniziative di cooperazione - 2

- Esempio 2:
  - Nel sistema Inps, Inail, Camere di Commercio, si è colta l'occasione della creazione del record indici, per effettuare record matching tra le tre basi di dati, cioè riconciliazione tra record con errori che rappresentano la stessa impresa, per migliorare la qualità dei dati delle tre basi di dati

8/05/2003

T05: P. Atzeni, S. Ceri Basi di dati distribuite

79

### **Data-centered co-operation**

- Two kinds of co-operation:
  - process-centered co-operation: the systems offer one another services, by exchanging messages, information or documents, or by triggering activities, without making remote data explicitly visible
  - data-centered co-operation, in which the data is naturally distributed, heterogeneous and autonomous, and accessible from remote locations according to some co-operation agreement
- We will concentrate on data-centered co-operation, characterized by data autonomy, heterogeneity and distribution

8/05/2003

#### Features of data-centered co-operation

- The transparency level measures how the distribution and heterogeneity of the data are masked
- The complexity of distributed operations measures the degree of coordination necessary to carry out operations on the co-operating databases
- The currency level indicates whether the data being accessed is up-to-date or not
- Based on the above criteria, we can identify three architectures for guaranteeing data-based co-operation

8/05/2003

T05: P. Atzeni, S. Ceri Basi di dati distribuite

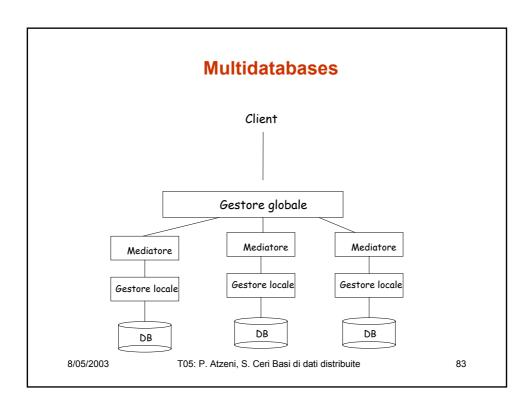
81

#### **Multidatabases**

- Each of the participating databases continues to be used by its respective users (programs or end users)
- Systems are also accessed by modules, called mediators, which show only the portion of database that must be exported. They make it available to a global manager, which carries out the integration
- In general, data cannot be modified by means of mediators, because each source system is autonomous
- Features:
  - presents an integrated view to the users, as if the database were integrated
  - provides a high level of transparency
  - currency is also high, because data is accessed directly

8/05/2003

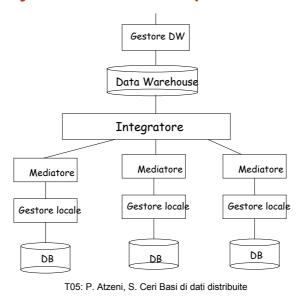
T05: P. Atzeni, S. Ceri Basi di dati distribuite



# Systems based on replicated data

- They guarantee read only access to secondary copies of the information provided externally
- These may be stored in the data warehouse, which contains data extracted from various heterogeneous distributed systems and offers a global view of data
- Features:
  - present a high level of integration and transparency, but have a reduced degree of currency

#### Systems based on replicated data

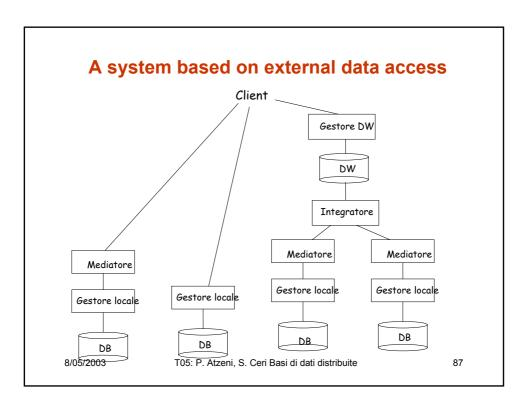


# Systems based on external data access

- Data integration is carried out explicitly by the application
- In the next example, three sources are integrated: an external database, a local database and a data warehouse, which in turn uses three sources of information
- Features:

8/05/2003

 Low degree of transparency and integration, with a degree of currency that depends on specific demands



#### **Parallelism**

- Was developed during the nineties along with the spread of standard multiprocessor architectures, after the failure of special architectures for databases (the so-called database machines) during the eighties
- Parallelism is possible with multiprocessor architectures both with and without shared memory, though with different technical solutions
- The reason for the success of parallelism in databases is that data management operations are quite repetitive in nature, and can be carried out in parallel with great efficiency
  - A complete scan of a large database can be executed using n scans, each on a portion of the database. If the database is stored on n different disks managed by n different processors, the response time will be approximately 1/n of the time required for a serial search

### Inter-query parallelism

- Parallelism is called *inter-query* when it carries out different queries in parallel
  - The load imposed on the DBMS is typically characterized by simple and frequent transactions (up to thousands of transactions per second)
  - Parallelism is introduced by multiplying the number of servers and allocating an optimal number of requests to each server
  - In many cases, the queries are redirected to servers by a dispatcher process
  - Useful for OLTP systems

8/05/2003

T05: P. Atzeni, S. Ceri Basi di dati distribuite

89

# Intra-query parallelism

- Parallelism is known as *intra-query* when it carries out part of the same query in parallel
  - The load on the DBMS is characterized by a few extremely complex queries, which are decomposed into various partial sub-queries, to be executed in parallel
  - In general, queries are carried out one after another, using the entire multi-processor system for each query
  - Useful for OLAP systems

### Parallelism and data fragmentation

- Parallelism is normally associated with data fragmentation: the fragments are distributed among many processors and allocated to distinct secondary memory devices.
- · Consider:

```
ACCOUNT(AccNum, Name, Balance)
TRANSACTION(AccNum,Date,SerialNumber,TransactionType,Amount)
```

Fragmented based on predefined intervals of account number

8/05/2003

T05: P. Atzeni, S. Ceri Basi di dati distribuite

91

# **Example of a typical OLTP Query**

A typical OLTP query with inter-query parallelism:

```
procedure Query5(:acc-num, :total);
select Balance into :total
  from Account
  where AccNum = :acc-num;
end procedure;
```

Directed towards specific fragments depending on their selection predicates

# **Example of a typical OLAP Query**

A typical OLAP query with intra-query parallelism:

· Carried out on all of the fragments in parallel

8/05/2003

T05: P. Atzeni, S. Ceri Basi di dati distribuite

93

#### **Distributed Joins**

- The join of pairs of fragments corresponding to the same account number interval; the joins between the matching fragments can be carried out in parallel
- · Essential for intra-query parallelism
  - The parallel execution of n joins on fragments of dimension (1/n) is obviously preferable to the execution of a single join that involves the entire table
- In general, when the initial fragmentation does not allow the distributed execution of the joins present in the query, data is dynamically redistributed to support distributed joins

8/05/2003

#### Speed-up and scale-up

- The speed-up curve characterizes only inter-query parallelism and measures the increase of services, measured in tps (transactions per second), against the increase in the number of processors
  - In the ideal situation, services increase almost linearly against the increase in processors
- The scale-up curve characterizes both inter-query parallelism and intra-query parallelism, and measures the average cost of a single transaction against the increase of the number of processors
  - In the ideal situation, the average costs remain almost constant with an increase in processors. We say that the system 'scales' well

8/05/2003

T05: P. Atzeni, S. Ceri Basi di dati distribuite

95

#### **Transaction benchmarks**

- Specific tests for measuring the efficiency of (possibly parallel) DBMS; used for producing speed-up and scale-up curves under standard conditions
- Standardized by TPC (Transaction Processing Performance Council), a committee of about thirty suppliers of DBMSs and transaction systems
- Three main benchmarks (TPC-A, TPC-B and TPC-C) respectively for OLTP, mixed, and OLAP applications. Can refer to a mainframe-based, client-server, or parallel architecture
- · Parameters of benchmarks:
  - The transaction code
  - The size of the database
  - The method used for generating data
  - The distribution of the arrivals of transactions
  - The techniques for measuring and auditing the benchmark

8/05/2003

T05: P. Atzeni, S. Ceri Basi di dati distribuite

# **Replicated databases**

- Data replication is an essential service for the creation of many distributed applications
- Provided by products called data replicators, whose main function is to maintain the consistency among copies. They operate transparently to applications running on the DBMS server
- In general, there is one main copy and various secondary copies, and updates are propagated asynchronously (without the two-phase commit protocol)
- Propagation is *incremental* when it is based on data variations, sent from the main copy to the secondary copy
- The use of replication makes a system less sensitive to failure, because if the main copy is unavailable it is possible to use one of its copies

8/05/2003

T05: P. Atzeni. S. Ceri Basi di dati distribuite

97

### An architecture with replicated data

- The architecture has two identical sites. Each site manages the entire database; half is the main copy and the other half is the secondary copy
- All transactions are sent to the main copy and then redirected to the secondary copy
- Each 'access point' to the system is connected to both sites
- In the case of a failure that involves only one site, the system is capable of commuting almost instantly all the transactions onto the other site, which is powerful enough to sustain the entire load
- When the problem is resolved, the replication manager restores the data transparently and then resets the two sites to normal operations
- Specialized for high availability

8/05/2003

T05: P. Atzeni, S. Ceri Basi di dati distribuite

### Another architecture with replicated data

- An application created by Tandem towards the mid-eighties. Tandem had about ten factories in various parts of the world, each responsible for the production of a specific part of the architecture of a computer
- Tables representing the available parts in the company were fragmented to reflect the physical distribution of the components, and then allocated to the nodes, co-located with a factory, in a redundant way:
  - the main copy of each fragment was on the node responsible for the production process of the components described in that fragment
  - secondary copies were replicated to all other nodes
- The replication manager acted periodically, by collecting a batch of modifications on a given fragment and applying them asynchronously to all the other fragments

8/05/2003

T05: P. Atzeni. S. Ceri Basi di dati distribuite

99

#### **Advanced functions of replication managers**

- Symmetrical replication: modifications can be carried out on any copy, with a 'peer-to-peer' situation among the copies
  - It is possible to introduce conflicts, in that two copies of the same information are managed in a concurrent way without concurrency control
  - Techniques are capable of revealing inconsistencies after their occurrence; repair is application-specific
- *Disconnected replication*: occurs with *mobile* systems, in which the connection with the database can be broken
  - For example, a salespersons can connect to the database in order to download the availability of merchandise and upload the orders received. The salesperson is normally disconnected from the database and accepts transactions on the copy. The copy is 'reconciled' with the main copy at the end of the sale activity

8/05/2003

T05: P. Atzeni, S. Ceri Basi di dati distribuite